
# AND ADVANTAGES



# WORLD WIDE ACTIVITY

With more than 80% of its turnover from exports, and the creation of subsidiaries and branches throughout the world, CONTINENTAL INDUSTRIE understands how to increase the reputation of its products abroad. Whatever the final destination of the product, our export service has only one objective: to help

you completing your project successfully.

Make CONTINENTAL INDUSTRIE your next partner for your projects of air or gas movement.



Tel.: ++ (1) 315 451 5410

Fax: ++ (1) 315 451 5950

SPAIN
CONTINENTAL INDUSTRIE S.L.

P1 Frrota Nave 5F

Tel: ++34 943 65 54 86

Fax: ++34 943-65-36-54

# www.continental-industrie.com



CONTINENTAL INDUSTRIE S.A.S

MANUFACTURER

#### FRANCE HEAD OFFICE & FACTORY CONTINENTAL INDUSTRIE S.A.S Route de Baneins

01990 ST TRIVIER SUR MOIGNANS Fax: (++33) 4 74 55 86 04

#### **AMERICA LATINA Y CENTRAL**

## **CONTINENTAL INDUSTRIE LATINO**

Qta Triskel, Calle Caucagua, San Román Caracas, Venezuela Fax: (58-212) 9934309

CONTINENTAL INDUSTRIE ZONA ANDINA ENGINEERING (TAICANG) CO., Ltd. 755 01 80 Santiago, Chile Tel/Fax: + 56 2 245 67 76

20144 Milano - Italy Tel. : (++ 39) (02) 48006827 Fax: (++ 39) (02) 48195623

Development Area aicang, Jiangsu (215400)- P.R. CHINA

D-41540 Dormagen Tel.: (+ 49) 2133 / 25 98 30 Fax: (+ 49) 2133 / 25 98 40

JEBEL ALI FREE ZONE - DUBA 08007 Barcelona - SPAIN cime@emirates.net.ae

# CENTRIFUGAL **BLOWERS AND EXHAUSTERS**





# CONSTRUCTION

#### CASING

Depending on the model, the inlet and oulet heads and intermediate sections are made of either cast iron or aluminium. In order to suit the pressure requirements, it is possible to vary the number of stages with a maximum of 10 on the small machines and 7 on the larger ones. The heads and intermediate sections are spigotted to each other and clamped together by steel tie-rods. The inlet and outlet connections are normally mounted vertically, but if required may be oriented differently. Sealing between the components is ensured by the use of a compound sealant or, in certain cases, by "O" rings.

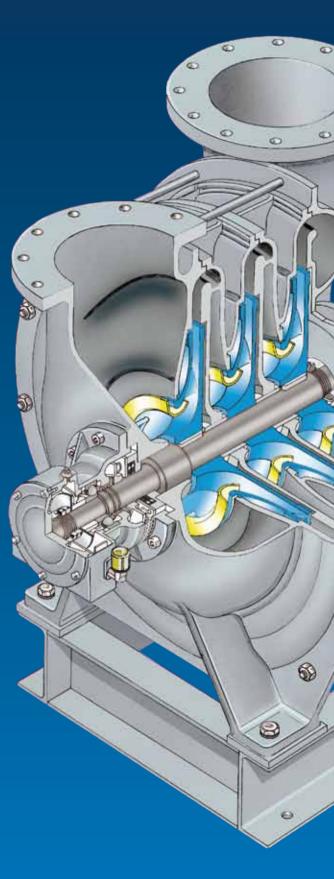
#### IMPELLER ASSEMBLY

The impellers are cast in treated aluminium alloy, and for certain applications are fabricated by riveting. All impellers are statically balanced, then keyed to a ground carbon steel shaft. The complete rotor assembly is then dynamically balanced so as to ensure a minimum vibration amplitude of 30 MIC when running. Different types of impeller are available, ie radial or curved, which enables us to meet a wider variety of duties.

#### **BEARING HOUSINGS**

The bearings are mounted in independent cast iron housings. These housings are securely bolted to the inlet and outlet heads, and allow easy access for routine maintenance. The bearings are the only running contacts between the shaft and casing. Sealing of the housing is by graphitized straps, or on the larger machines by segmented carbon rings, which are held together by a stainless steel spring. Leakage is thus reduced to a minimum with this type of seal. In the case of aggressive gases, sealing is by the use of

The bearings are lubricated either using grease for machines up to 5000 m<sup>3</sup>/h or by oil replenishment by a constant level oiler for the larger machines.



# PRESENTATION OF A LEADING COMPANY

More than 30 years of experience in research, development and manufacture of centrifugal machines with several thousand machines installed, make CONTINENTAL INDUSTRIE blowers and exhausters the symbol of reliability and confidence for continuous duty and extremely rugged service, 24 hours a day, 7 days a week.

#### **EUROPEAN DYNAMISM**

Our factory located in the Ain department, thirty kilometers from Lyon, benefits from its exceptional location in the center of

Over the years CONTINENTAL INDUSTRIE has set up an experienced and dynamic team and created a structure bringing together engineers, technicians and salesmen. The sole objective: to provide industry with the best equipment for the problem of air gas movement.

#### A NEW GENERATION

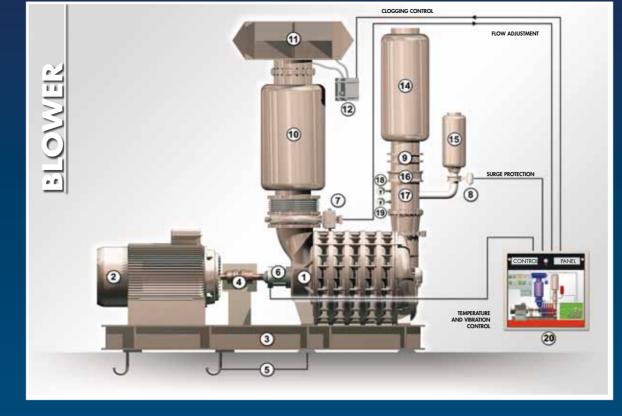
In the last few years, our engineering office, in association with two French research centers specialized in fluid mechanics, has done everything to optimize the efficiency of our machines and offer you a new generation of centrifugal boosters and

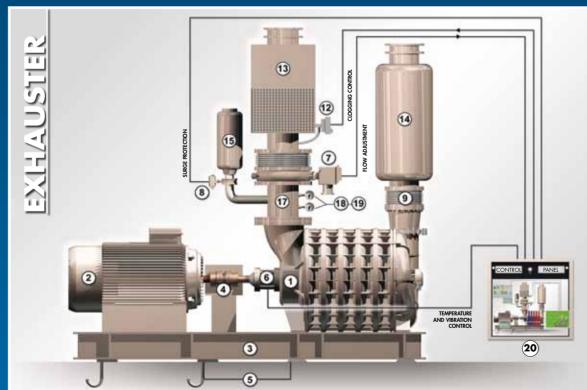
efficiency generation from 100 to 70 000 m<sup>3</sup>/h of a dry, clean, non pulsing air to pressures attaining 1,8 bar and vacuums up to 6 700 mm H<sub>2</sub>O (WG).

The extremely simple design of our machines guarantees maximum safety, which is absolutely necessary in all fields of industry in which production depends on the distribution of clean and dry air at a constant pressure.

Cast aluminium parts, precision machining to fine tolerances,



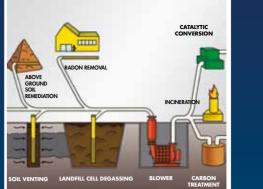




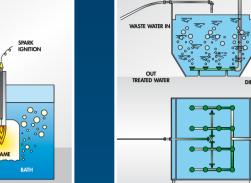
ITEM	DESCRIPTION	ITEM	DESCRIPTION	ITEM	DESCRIPTION
1	BLOWER or EXHAUSTER	8	SAFETY VALVE (pneumatic, electric or mechanical)	15	BLOW-OFF SILENCER
2	MOTOR	9	FLANGED ADAPTER with rubber sleeve or expansion joint	16	CHECK VALVE
3	BASE	10	INLET SILENCER	17	TEE
4	TRANSMISSION : flexible coupling, V-belt, Gear box	11	FILTER or FILTER-SILENCER	18	PRESSURE GAUGE
5	FOUNDATION PADS : resilient pads, anchor bolts	12	FILTER CLOGGING INDICATOR	19	THERMOMETER
6	TEMPERATURE PROBE & VIBRATION	13	INTAKE SAFETY FILTER	20	CONTROL PANEL
7	VALVE (manual, pneumatic or electric)	14	OUTLET SILENCER		

CONTINENTAL INDUSTRIE S

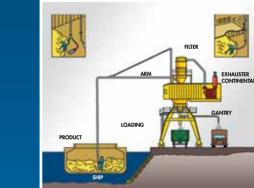
# CCESS





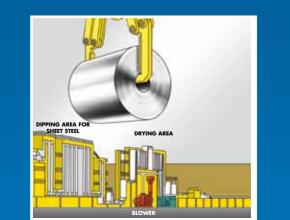


Vacuum extraction of liquid

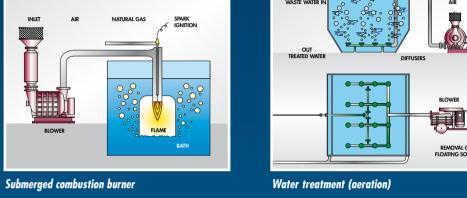


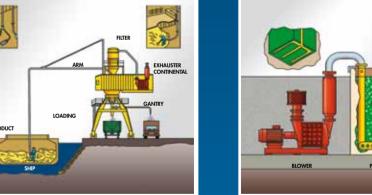
Vacuum conveying

Exhauster for centralized vacuum cleaning systems

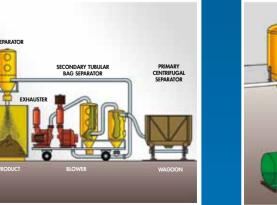


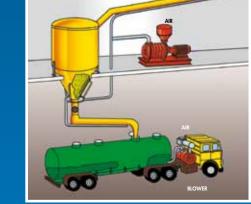
High velocity air knife dryers





Electroplating tank agitation








CONTINENTAL INDUSTRIE S.A.S





### A SIMPLE AND PRECISE DESIGN

absence of mechanical and wearing parts in contact enable our machines to operate in extremely safe conditions, practically without vibration, and with a very low sound level meeting European and American standards.



## **TESTS**

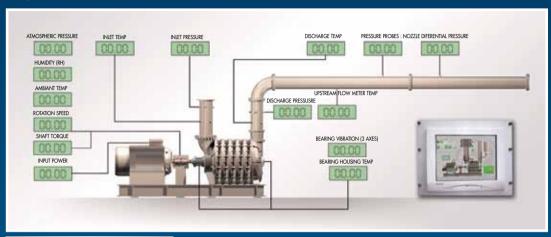
#### **ASME PTC 10 TEST**

Three years of research in association with the National Sciences Institute of Lyon enabled us to develop a fix test laboratory meeting the latest ASME PTC 10 standards requirements.

In this ultra-modern laboratory located over more than 1000 sqm, the information gathered are interprated and optimized by a computerized data bank specially designed.

The various parameters: air flow, pressure, air speed, soud level, temperature, vibrations amplitude and propagation, surge are direct dealt by computer. These parameters evaluate the spontaneous performances of the equipements and actualize the real working site conditions.

The use of certified motors enable us to issue accurate certificates to our customers and upon request, the performance curves of their machine.



#### **MECHANICAL TEST**

All our equipments are submitted to a standard 8 hours rotational mechanical test in order to detect any housing heating, vibrations or anomaly before shipment.

#### CERTIFICATES

Upon request our engineers can produce all additional test certificates such as:

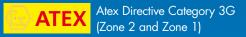
- Vibration test report
- Certificate of compliance material
- Dynamic balancing report
- Hydraulic test report
- Coupling alignment report
- Impeller penetration dye test report

	kPa	bar	atm	mH <sub>2</sub> O	mmHg	inchHg	PSI
1 kPa =	1	0,01	0,00986	0,10197	7,50061	0,29528	0,14503
1 bar =	100	1	0,98692	10,1971	750,061	29,5287	14,5048
1 atm =	101,325	1,01325	1	10,3322	760	29,92	14,696
1 mH <sub>2</sub> O =	9,80665	0,09806	0,09678	1	73,5559	2,89578	1,42233
1 mmHg =	0,13332	0,00133	0,00131	0,01359	1	0,03936	0,01933
1 inchHg =	3,38653	0,03386	0,03342	0,34533	25,4	1	0,49117
1 PSI =	6,89473	0,06894	0,06804	0,70306	51,7147	2,03592	1
CFM × 1,699 = M <sup>3</sup> /h					KW x 1,341 = HP		
M³/h	x 0,588 = CFA	١			HP × 0,745 = KW		

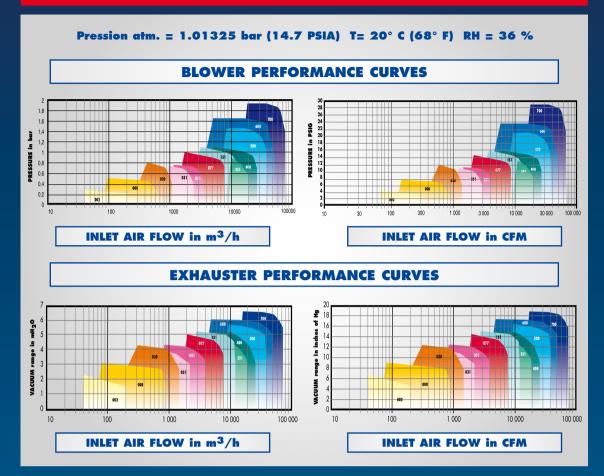


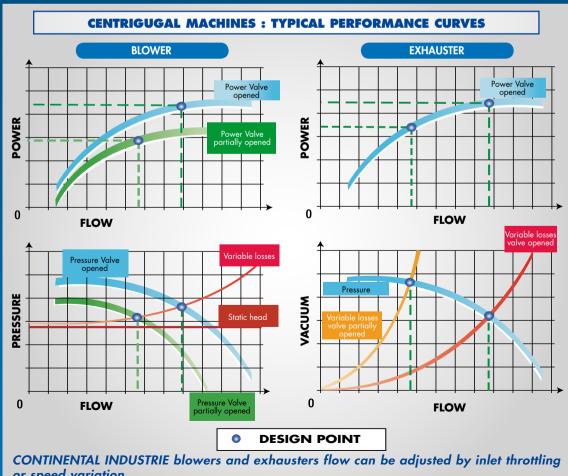
DEG. F	[9/5 x C°] + 32
DEG. C	5/9 (F°- 32)
Nm <sup>3</sup> /h	Measured at <b>specific</b> inlet conditions of 1.01325 bar (14.7 psia), 0° C (32°F), and 0% R.H. only
m <sup>3</sup> /h	Measured at <b>specified</b> inlet conditions
SCFM	Measured at <b>specific</b> inlet conditions of 14.7 psia (1.01325 bar), 68° F (20°C), and 36% R.H. only
ICFM	Measured at <b>specified</b> inlet conditions





## VOLUME FLOW RATE/PRESSURE MAP





or speed variation

## AN EFFICIENT PRODUCTION FACILITY



#### AN EFFICIENT PRODUCTION FACILITY

As a result for our constant concern to improve our performance and by investing a large part of our resources in research, we have adapted and modernized our plant to meet a wider variety of demands. Our machining area is now operated by computerized digital control

#### **GREATER FLEXIBILITY**

Thanks to this modernization, we have better control over production, and can now ensure our customers even greater flexibility and even shorter delivery times. In addition, spare parts and accessories can be dispatched within 24 hours.

#### **SPECIAL APPLICATIONS**

Whatever your problem of air or toxic gas you can rely on our experience:

- Casing sealed by vacuum impregnation using "loctite",
- Chemical treatment with nickel, HALLAR or Teflon,
- Stainless steel impellers and shafts,
- Sealing ensured by double carbon rings or, in extreme cases, double mechanical seals,
- Protection of the blower body by an explosion proof housing,
- . Non sparking drive guard (aluminium),...

These are somes options enabling us to respond safety to your problem

## THE MARKETS WE SERVE

- Carbon black production
- Sulfur recovery
- Furnaces in smelters & refineries
- Waste water treatment aeration
- Electroplating tank solution agitation
- Sugar conditioning
- Glass tempering
- Fluidizing
- Asphalt oxidation
- Fermentation process
- Filter cake dewatering
- Pneumatic conveying
- Drying of metal & non metal strips
- Air Knives
- LNG plants
- Asbestos dust removal
- Paper dust pick up and slitter knives
- Zinc coatina
- Clean and super clean rooms
- Central vacuum cleaning system for over 100 applications
- Paper dewatering
- Textile and carpet dewatering
- Cooling and heating
- Supercharging
- Gas boosting
- Process air
- Air purging
- Quinching Air curtains
- Air cushions
- Air sampling
- Metal and plastic extrusion
- Fish ponds and aquaculture tanks aeration
- Exhaust and corrosive fumes removal
- Bio-gas recoveryMethan removal/soil clean up
- Digester gas
- Combustion processes
- Military aircraft ground support equipment
- Vacuum holding
- Steam removal
- Flotation
- Etc...



